EFFICIENCY BECOMES POWER


- 1 Tubes with swivels fully protected from any bad uses

 Hammer Hydraulic Breakers
- from any bad uses
 and resistant to vibrations in
 case of lack of nitrogen in the
 chamber.
- 2 Regulation of the operating pressure For the FX series (FX950-15000), it is possible to adjust the working pressure by a manual valve located frontally, on the distribution of the breaker.
- 3 Anti-dust and underwater work set up
 You can prevent the entry of dust and water into
 the breaker by blowing air into the proper hole in the front part
 of the breaker, with a pressure not less than 10 bar.
- 4 Automatic hydraulic greasing device (optional, mounted on the breaker)

 The Beka-Lube automatic lubrication system optimizes the lubrication procedure and reduces maintenance and downtimes
- Automatic hydraulic greasing device with exclusive Hammer electric control (optional, mounted on the excavator). Innovative electric system with automatic grease distribution, less liable to vibration breakages thanks to its own tank of grease with a capacity of 4 kg or 8 kg, making thus the system cheaper than all the other devices with single cartridges.
 - 6 Manual adjustment of blows
 For the FX series (FX950-FX15000), the regulation
 of the blows is carried out manually by an adjusting
 valve located on the side of the breaker.
- 7 Hydraulic system for blank firings The hydraulic system is a regenerative oil circuit that avoids blank firings when the tool is not in contact with the rock.
- 8 The piston is built with a special geometry such as to keep a constant energy of impact, as well as for reducing breakages in conditions of criticality.
- 9 Anti-dust system for tunnels (optional) The anti-dust system consists of the addition of a dustproof seal mounted in the lower bush so to avoid the entering of impurities in the circuit.

The breakers of the FX series, thanks to their power and efficiency and to the right ratio between weight and power, are suitable for secondary demolition work, excavations in quarry, work in urban areas, tunnels, pipelines and railway tunnels and, concerning the biggest models, demolitions in open pit mining.





HAMMER HYDRAULIC BREAKERS

14 models for excavators with operating weight from 8 to 200 ton

- TUBES WITH SWIVELS FULLY PROTECTED
- ADJUSTING OF THE OPERATING PRESSURE
- ANTI-DUST AND UNDERWATER WORK SET UP
- AUTOMATIC HYDRAULIC GREASING DEVICE
- MANUAL ADJUSTMENT OF BLOWS
- HYDRAULIC SYSTEM FOR BLANK FIRINGS
- ANTI-DUST SYSTEM FOR TUNNELS





EFFICIENCY BECOMES POWER

| 4 | MODELS | FX700 | FX950 | FX1300 | | |
|---|----------------------|-------|---------|---------|---------|--|
| | CARRIER WEIGHT | t | 8-15 | 10-16 | 14-24 | |
| | WEIGHT | kg | 700 | 950 | 1200 | |
| | BODY HEIGHT (A) | mm | 1310 | 1390 | 1470 | |
| | TOOL HEIGHT (B) | mm | 430 | 550 | 560 | |
| | CHISEL DIAMETER | mm | 95 | 115 | 120 | |
| | REQUIRED OIL SUPPLY | l/min | 70-100 | 90-120 | 110-140 | |
| | OIL HAMMER PRESSURE | bar | 160 | 165 | 170 | |
| | BLOWS PER MINUTE | /min | 600-900 | 600-900 | 400-900 | |
| | ENERGY PER BLOW | j | 2000 | 2600 | 3200 | |
| | MAX. BACK PRESSURE | bar | 25 | 25 | 25 | |
| | INNER DIAM. IN HOSE | inch | 3/4″ | 1″ | 1″ | |
| | INNER DIAM. OUT HOSE | inch | 3/4" | 1" | 1″ | |

*All illustrations and numerical data in this catalog are purely indicative and subject to change at our discretion and without notice.

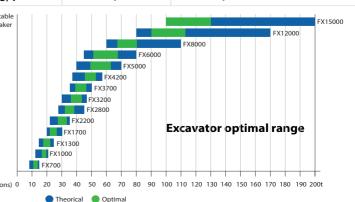
Suitable breaker

We therefore reserve the right to modify them with a view to improving and continuously developing our product.

В

Technical Drawing

WWW.HAMMEREUROPE.COM







Moil Point
Suitable for concrete,
medium-hard and not layered rocks.



Cobra Tool
Suitable for quarry works, such as primary demolition and reduction of stone blocks.

Chisel Tool

layered rocks.

and downtimes.



Blunt ToolSuitable for reinforced concrete and very compact rocks.



Automatic hydraulic greasing device (optional, mounted on the breaker)
The Beka-Lube automatic lubrication system optimizes the lubrication procedure and reduces maintenance

Suitable for medium-hard and



Pyramid ToolSuitable for reinforced concrete and very compact rocks.







METALLURGICAL INDUSTRY

| MODELS | | FX1700 | FX2200 | FX2800 | FX3200 | |
|------------------------|-------|---------|---------|---------|---------|--|
| CARRIER WEIGHT (t/lb) | t | 20-30 | 22-35 | 28-45 | 30-47 | |
| WEIGHT | kg | 1700 | 2200 | 2900 | 3200 | |
| BODY HEIGHT (A) | mm | 1670 | 1840 | 2030 | 2030 | |
| TOOL HEIGHT (B) | mm | 620 | 720 | 710 | 710 | |
| CHISEL DIAMETER | mm | 135 | 150 | 160 | 160 | |
| REQUIRED OIL SUPPLY | l/min | 130-160 | 165-190 | 180-240 | 200-260 | |
| OIL HAMMER PRESSURE | bar | 180 | 180 | 180 | 180 | |
| BLOWS PER MINUTE | /min | 400-800 | 400-800 | 350-700 | 300-650 | |
| ENERGY PER BLOW | j | 4200 | 5400 | 8500 | 9000 | |
| MAX. BACK PRESSURE | bar | 25 | 25 | 25 | 25 | |
| INNER DIAM. IN HOSE | inch | 1″ | 1″ | 1″ 1/4 | 1" 1/4 | |
| INNER DIAM. OUT HOSE | inch | 1" | 1" 1/4 | 1" 1/4 | 1" 1/4 | |

^{*}All illustrations and numerical data in this catalog are purely indicative and subject to change at our discretion and without notice. We therefore reserve the right to modify them with a view to improving and continuously developing our product.



HAMMER HYDRAULIC BREAKERS

14 models for excavators with operating weight from 8 to 200 ton

- TUBES WITH SWIVELS FULLY PROTECTED
- ADJUSTING OF THE OPERATING PRESSURE
- ANTI-DUST AND UNDERWATER WORK SET UP
- AUTOMATIC HYDRAULIC GREASING DEVICE
- MANUAL ADJUSTMENT OF BLOWS
- HYDRAULIC SYSTEM FOR BLANK FIRINGS
- ANTI-DUST SYSTEM FOR TUNNELS






EFFICIENCY BECOMES POWER

| <u>.</u> C | MODELS | FX3700 | FX4200 FX5000 | | | |
|------------|-----------------------|--------|---------------|---------|---------|--|
| | CARRIER WEIGHT (t/lb) | t | 35-50 | 37-57 | 40-70 | |
| | WEIGHT | kg | 3700 | 4400 | 4850 | |
| | BODY HEIGHT | mm | 2250 | 2250 | 2390 | |
| | TOOL HEIGHT | mm | 790 | 790 | 700 | |
| | CHISEL DIAMETER | mm | 175 | 180 | 195 | |
| | REQUIRED OIL SUPPLY | l/min | 250-300 | 270-320 | 290-350 | |
| | OIL HAMMER PRESSURE | bar | 180 | 190 | 250 | |
| | BLOWS PER MINUTE | /min | 300-650 | 300-650 | 250-550 | |
| | ENERGY PER BLOW | j | 9500 | 12500 | 16500 | |
| | MAX. BACK PRESSURE | bar | 25 | 25 | 30 | |
| | INNER DIAM. IN HOSE | mm | 1" 1/4 | 1″ 1/4 | 1" 1/4" | |
| | INNER DIAM. OUT HOSE | mm | 1″ 1/4 | 1" 1/4 | 1" 1/4" | |

^{*}All illustrations and numerical data in this catalog are purely indicative and subject to change at our discretion and without notice. We therefore reserve the right to modify them with a view to improving and continuously developing our product.

Technical Drawing







Moil Point Suitable for concrete, medium-hard and not layered rocks.



Cobra Tool Suitable for quarry works, such as primary demolition and reduction of stone blocks.



Blunt Tool Suitable for reinforced concrete and very compact rocks.

Suitable for reinforced concrete and very

Pyramid Tool

compact rocks.



Chisel Tool Suitable for medium-hard and layered rocks.



Automatic hydraulic greasing device (optional, mounted on the breaker) The Beka-Lube automatic lubrication system optimizes the lubrication procedure and reduces maintenance and downtimes.







CONSTRUCTION



| | MODELS | | FX6000 | FX8000 | FX12000 | FX15000 | |
|---|----------------------|-------|---------|---------|---------|---------|--|
| 4 | CARRIER WEIGHT | t | 45-80 | 60-110 | 80-170 | 100-200 | |
| | WEIGHT | kg | 5800 | 7800 | 12000 | 14500 | |
| | BODY HEIGHT | mm | 2390 | 1840 | 2030 | 2030 | |
| | TOOL HEIGHT | mm | 620 | 720 | 710 | 710 | |
| | CHISEL DIAMETER | mm | 200 | 215 | 255 | 280 | |
| | REQUIRED OIL SUPPLY | l/min | 300-380 | 380-440 | 480-570 | 500-600 | |
| | OIL HAMMER PRESSURE | bar | 190 | 190 | 190 | 190 | |
| | BLOWS PER MINUTE | /min | 250-550 | 200-400 | 150-300 | 150-250 | |
| | ENERGY PER BLOW | j | 18500 | 23000 | 28000 | 35000 | |
| | MAX. BACK PRESSURE | bar | 30 | 30 | 30 | 30 | |
| | INNER DIAM. IN HOSE | mm | 1″1/4 | 1″ 1/4 | 1″ 1/2 | 1″ 1/2 | |
| | INNER DIAM. OUT HOSE | mm | 1″ 1/4 | 1″ 1/4 | 1″ 1/2 | 1″ 1/2 | |
| | | | | | | | |

^{*}All illustrations and numerical data in this catalog are purely indicative and subject to change at our discretion and without notice. We therefore reserve the right to modify them with a view to improving and continuously developing our product.







Valvola di Velocizzazione Speed Valve Eilgangventil Speed Valve Valvula de Velocidad Скоростной клапан



Moltiplicatore di pressione BOOSTER Pression multiplier BOOSTER Druckmultiplikator BOOSTER Multiplicateur de pression BOOSTER Multiplicador de pression BOOSTER Множитель Давления BOOSTER



Peso attrezzatura **Equipment weight** Eigengewicht Poids de l'outil Peso del implemento Вес оборудования





Peso escavatore **Excavator** weight Baggergewicht Poids du porteur Peso Escavadora Вес экскаватора



Peso escavatore - posto benna Excavator weight - stick mounting Baggergewicht - Loeffelstiehlmontage Poids du porteur - au but du Peso escavadora al segundo brazo Вес экскаватора (Рукоять)



Peso escavatore - posto braccio Excavator weight - boom mounting Baggergewicht - Baggerarmmontage Poids machibe - montage a la place du Peso escavadora al balancin



Forza in punta Tip force Schliesskraft auf die Spitze Force à la pointe Fuerza en punta Мощность на наконечнике



Lunghezza lama Steel blade length Messerlaenge Longuer couteau Anchura cuchilla Длина ножей



Rotazione continua 360° 360° rotation 360° Kontinuierliche Rotation Rotation continue 360° Rotación continua a 360° Непрерывное вращение на 360°



Portata olio della rotazione Rotation oil flow capacity **Oelfluss der Rotation** Dèbit hydraulique rotation Caudal de aceite necesario pata la rotaciòn



Pressione di esercizio rotazione **Rotation Pressure Oeldruck der Rotation** Pression hydraulique rotation Presiòn necesaria pata la rotación Давление ротации



Pressione di esercizio escavatore Excavator working pressure Oeldruck der Bagger Pression hydraulique excavateur Prèsion de la Escavadora Давление откр./закр. челюстей



Portata olio escavatore **Excavator oil flow capacity** Oelfluss der Bagger Dèbit hydraulique excavateur Caudal aceite de la Escavadora Поток откр./закр. челюстей

All illustrations and numerical data in this catalog are purely indicative and subject to change at our discretion and without notice. We therefore reserve the right to modify them with a view to improving and continuously developing our product.